# INSETA Strategic Plan and 2017/18 Annual Performance Plan Presentation to Portfolio Committee

7 June 2017

BLUEPRINT



#### **Presentation Outline**

- Sector Overview
- Strategic Context and key policies
- INSETA Strategic Framework
- Primary Indicators
- Moving from Strategy to Implementation
  - Interventions, Pivotal and Catalytic Projects
- Medium-term Expenditure Framework (MTEF)
- Successes
  - Auditor General Audit Outcome
- Way Forward



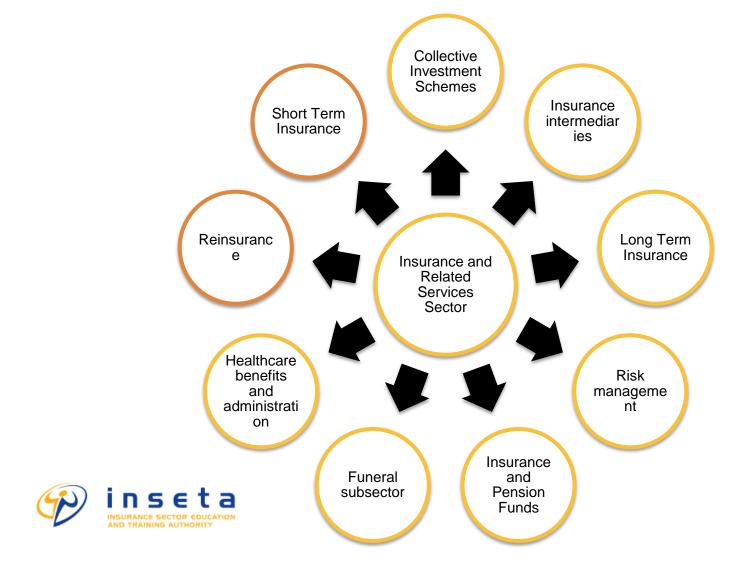
### **Sector Overview**





#### **Sector Overview**

#### Below is the composition of the sector



# **Strategic Context**





# **Strategic Context**

Consideration was given to establishing and maintaining a direct line of sight to the National Development Plan and 2014-19 Medium Term Strategic Framework in the development of INSETAs Strategic Plan



# Alignment to other Strategic Policies and Sector Legislation

- National Development Plan
- Human Resource Development Strategy
- National Skills Development Strategy III
- White Paper on Post School Education and Training
- Skills Development Act as Amended
- Skills Development Levies Act
- National Qualifications Framework Act
- > FAIS
- > FICA
- Twin Peaks
- Treating Customers Fairly



# **INSETA Strategic Framework**





#### **STRATEGIC GOALS**

#### **INSETA STRATEGIC FRAMEWORK**

#### **STRATEGIC OBJECTIVES**

2

6

A Credible institutional mechanism for skills planning in the sector

**Increased Access to Occupationally Directed Programmes** 

**Encouraging Better Use of** 3 Workplace-Based Skills Development

> **Encouraging and supporting** cooperatives, small enterprises, worker-initiated, NGO and Community training initiatives

**Building Career and Vocational** 5 Guidance

> Promoting the growth of a public TVET sector college system

#### Vision

A skilled and capable Insurance and related service workforce

- 2. Identify priority and scarce and critical skills for the
- 3. Develop Sector Skills Plan
- 4. Disseminate research findings to all Stakeholders
- Support youth to obtain scarce and critical qualifications through bursaries, skills programmes, and learnerships to access occupationally related qualifications
- 6. Assist youth with practical workplace experience and skills through internship programmes
- 7. Provision of quality programmes that address scarce and critical skills for development of employed people including bursaries, learnerships and skills programmes
- 8. Increasing workplace learning through mandatory grant scheme incentive
- 9. Support Small and Micro Enterprises as well as Burial Societies (including NGO and CBO and cooperatives) through skills initiatives
- 10. Develop database of National brokers and intermediaries
- 11. Develop and update career guide
- 12. Provide career guidance and development information to youth both within the sector and prospective new entrants to the sector
- 13. Forge partnerships with Public Institutions and Industry
- 14. TVET colleges awarded programme approval as **INSETA** training providers
- 15. Partnerships forged with TVET colleges and employers to provide workplace experience for **TVET learners**

# Goal 1: Primary Indicators

Programme 1
Skills Planning
R 1 300 000 (admin)

- Number of Workplace Plans received from employers reflects the current supply and demand for skills statistics in the sector
- Number of scarce and critical skills identified
- Board approval and number of sector endorsements received for the Sector Skills Plan
- Number of Sector Skills Plans distributed to stakeholders

# Goal 2: Primary Indicators

Programme 2
Occupationally
directed Programmes
R117 362 288

- Number of youth receiving, completing and achieving qualifications through Bursaries
- Number of youth entered, completing and achieving qualifications through Learnerships
- Number of youth entered, completing and achieving part qualifications through Skills Programmes
- Number of youth entered, completing and being placed in employment through Internship Programmes



# Goal 3: Primary Indicators

Programme 3
Work Based Skills
Development
R 22 257 515

- Number of workers receiving, completing and achieving qualifications through Bursaries
- Number of workers entered, completing and achieving qualifications through Learnerships
- Number of workers entered, completing and achieving part qualifications through Skills Programmes



# Goal 4: Primary Indicators

Programme 4
Co-ops, SMEs, NGOs
and CBOs
R 12 651 027

- Number of small business workers receiving, completing and achieving qualifications through Bursaries
- Number of small business workers entered, completing and achieving part qualifications through Skills Programmes
- Number of co-operative members entered, completing and achieving part qualifications through Skills Programmes



# Goal 5: Primary Indicators

Programme 5
Career and Vocational
Guidance
R 2 000 000

- Review and update career guide
- To provide career guidance and development to youth both within the sector and new entrants to the sector for the next five years
- Partner with TVET Colleges for Career Guidance



# Goal 6: Primary Indicators


Programme 6
TVET Sector College
System

R 19 322 953

- Number of TVET lecturers developed to support the implementation of INSETA programmes
- Number of programme approvals awarded to TVET colleges
- Number of TVET graduates supported to access workplace experience through internship programmes
- Number of TVET graduates completing workplace experience through internship programmes



# Moving from Strategy to Implementation





#### **INSETA** interventions

	Beneficiaries	Baseline	17/18	18/19	19/20
Learnerships	Employed	1187	1000	1000	1000
	Unemployed	1649	1300	1300	1300

	Programs	Baseline	17/18	18/19	19/20
Work Based	Internships	852	800	800	800
Experience and Learning	TVET student placement	457	260	280	280



#### **INSETA** interventions

INSURANCE SECTOR EDUCATION AND TRAINING AUTHORITY

	Beneficiaries	Baseline	17/18	18/19	19/20
	Worker	2547	2400	2400	2400
Skill	Small business Workers	1184	1000	1000	1000
Programmes	Cooperatives, Burial Societies members	1149	700	700	700
	Youth	1144	1200	1200	1200

#### **INSETA** interventions

Bursary Support

Beneficiaries	Baseline 15/16	17/18	18/19	19/20
Bursaries for Workers	1433	1000	1000	1000
Bursaries for Youth	767	800	800	800



#### **Future INSETA intervention**



\* Pilot initiative to increase access to workplaces by rural learners.



# Pivotal and Catalytic Projects



### Pivotal Projects 2017/18

Learnerships	R 99 760 000	1300 Unemployed 1000 Employed
Bursary for Workers	R 35 475 000	1150
Internships for Youth	R 62 952 000	800
Promotion of Insurance	R 2 150 000	Career guidance across 9 Provinces
Skills Programme for Youth	R 5 209 018	1200 Unemployed



### Pivotal Projects 2017/18

Skills Programme for Small Business & Burial Societies	R 8 399 542	1000 SMMEs 700 Coops
Skills Programme for Workers	R 13 999 236	2400 Employed
Internships TVET colleges	R 16 756 025	250 TVET learners
Bursaries for Unemployed Youth	R 19 887 500	750 Quantile 1 - 3 learners
SAADP	R 8 116 774	Support to Actuarial Science



#### Non- Pivotal Projects 2017/18

#### Catalytic projects

R 30 526 165

- Broker Development support
- Management & Leadership
- Support of Public TVET system



# Medium-term Expenditure Framework (MTEF)



# Budget: Medium-term Expenditure Framework (MTEF)

	*Actual Unaudited 2017	Medium term 2018	Medium term 2019	Medium term 2020
	R'000	R'000	R'000	R'000
Levies	431 422	455 000	482 300	511 238
Interest & penalties	12 373			
Investment and other income	25 934	12 600	13 356	14 157
Total revenue	469 729	467 600	495 656	525 395
Projects & Mandatory expense	409 317	407 881	432 354	458 296
Admin expenses	55 605	59 719	63 302	67 099
Surplus	4 807	0.00	0.00	0.00

# Budget for Discretionary Grants of Medium-term Expenditure Framework (MTEF)

Year	Budget
2017/18	R303 231 259
2018/19	R333 554 385
2019/20	R366 909 823
TOTAL	R1 003 695 467



## Successes





#### Successes:

#### Auditor General Audit Outcome

	Unaudited 2017	Audited 2016	Audited 2015
Financial Management	In progress	Clean Audit	Unqualified Audit
Performance against pre- determined objectives	96% (unaudited)	80%	78%



# Way Forward






### Way forward

- Engaging on proposed SETA Landscape
- Deepening implementation of NSDS III
- Enhancing implementation of White Paper on Post School Education and Training





# Thank you